Section 5. Injury and the Prevention

Section 5.4 Injury Prevention

Data Source: Canadian Community Health Survey (CCHS) – Statistics Canada

Updated Jan. 2020

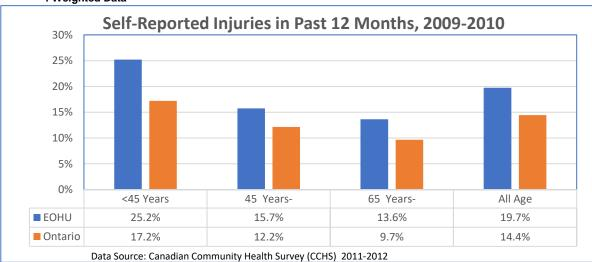
Self-reported injury

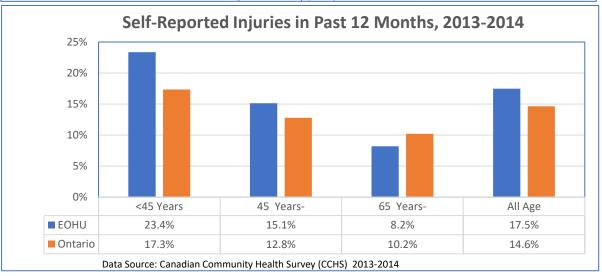
Description

Self-Reported injuries in Past 12 Months

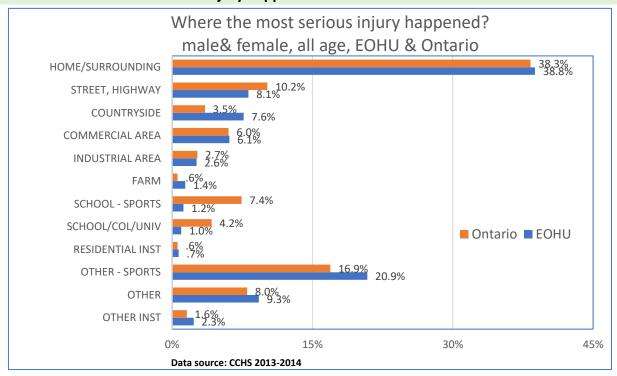
		EOHU			Ontario		
		#	%	Total	#	%	Total
2009-2010*	<45 Years	14820	25.2%	58814	1013545	17.2%	5892732
	45 Years-	7207	15.7%	45763	437463	12.2%	3598140
	65 Years-	3095	13.6%	22697	165188	9.7%	1708074
	All Age	25122	19.7%	127274	1616196	14.4%	11198946
2013-2014*	<45 Years	13223	23.4%	56584	1018903	17.3%	5876531
	45 Years-	6735	15.1%	44506	485227	12.8%	3793003
	65 Years-	2023	8.2%	24673	203473	10.2%	1994841
	All Age	21981	17.5%	125763	1707603	14.6%	11664375

*: Weighted Data





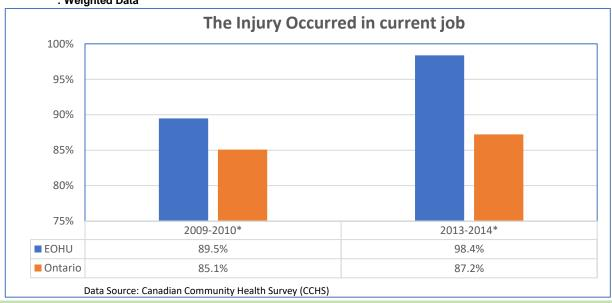
The Place where the most serious injury happened



The Injury Occurred in current job

	EOHU			Ontario		
	#	%	Total	#	%	Total
2009-2010*	1923	89.5%	2149	135884	85.1%	159691
2013-2014*	1870	98.4%	1901	150476	87.2%	172513

*: Weighted Data



End of worksheet